

PRECIS

Pony Club WA Appendix to
Pony Club Australia National Gear Checking Manual 2025

Contents

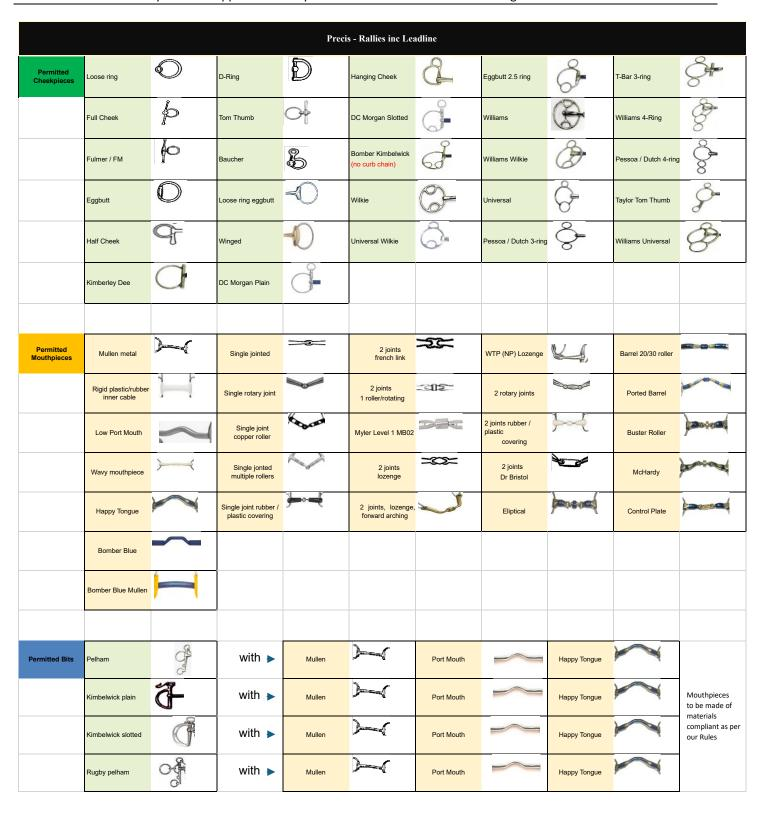
Section 5 – Precis	198
Precis (SUMMARY of the RULES) – Rallies including Leadline	200
Precis (SUMMARY of the RULES) – Dressage	204
Precis (SUMMARY of the RULES) – Musical Ride / Fancy Dress / Pas de Deux / Freestyle	208
Precis (SUMMARY of the RULES) – Eventing Dressage	211
Precis (SUMMARY of the RULES) – Eventing Cross Country/Tetrathlon Cross Country/XC Training Day	214
Precis (SUMMARY of the RULES) – Tetrathlon – Running / Shooting / Swimming	219
Precis (SUMMARY of the RULES) – Eventing Jumping / Showjumping	220
Precis (SUMMARY of the RULES) – Novelties	224
Precis (SUMMARY of the RULES) – PPMG	228
Precis (SUMMARY of the RULES) – Show Horse / Hacking	231
Precis (SUMMARY of the RULES) – PC Mount	235
Precis (SUMMARY of the RULES) – Hickstead / Hunter Trials	238
Precis (SUMMARY of the RULES) – Vaulting	242

Precis (SUMMARY of the RULES) - Rallies including Lead Line								
	Ride	r Unifo	orm and Attire					
	Y = YES N	1 = MA	NDATORY N = NO					
Air Vest		Y	Medic Alert Style Bra Mobile phones –whil		Y N			
Body Protectors – Be	ta level 3 for any x country	Y	Jodhpurs / Breeches / Trousers / Moleskins	Any colour. Beige / Fawn / Bone / White/Black/Navy recommended	Y			
Boots	English style, black/brown in colour, smooth tread, short or long	M	Jumper	V-necked, club or zone colours, sleeveless / full sleeves	Υ			
Chaps / Gaiters	Leather, Leather-like	Υ	Logos	PC Riders	N			
Chappettes	Suede, Velvet, Felt	Υ	Nails - Long nails		Υ			
Normal Pony Club Un	form	Υ	PC Badge	When worn, with proficiency disc	Υ			
Glasses		Υ	Polo / Rugby tops	When worn, with long sleeves	Υ			
Gloves		Υ	Rider Weight	Rider dressed to ride with gear must not weigh more than 20% of horse/pony's weight	Υ			
Hair of Rider	Hair below shoulder level must be tied back neatly, so it does not obscure any competition numbers	M	Shirts	Short sleeve, worn under long sleeve jumper. Club or zone colours	Y			
Approved Helmet Standards	ASNZS3838 2006 / ARB HS with SAI Global mark / PAS 015 with BSI Kitemark / VG1 01.040: 2014-12 with BSI Kitemark / ASTM F1163: 2004a or 04a with SEI mark / SNELL E2001 / EN1384 with CE mark year of manufacture 2014 or 2015 only. Resitol ride safe	М	Shirts	Long sleeve with or without jumper / vest. Club or zone colours	Y			
Helmet Peaks	Permitted	Y	Spurs	Smooth, shank no more than 4.5cm, pointing down and to the rear	Υ			
Jewellery: Earrings	Studs less than 5mm	Υ	Sunglasses		Υ			
Jewellery: Earrings	Studs more than 5mm - must be taped over, no other type of earring is permitted	Y	Ties	Club / zone colours	Υ			
Jewellery: Necklaces	•	N						
Jewellery: <i>Rings</i> Jewellery: <i>Watches</i>	Must wear gloves/be taped Normal Wristwatch – no smart watches permitted	Y		no loose flapping parts (including ghten a horse or snag on objects	Y			

	Horse / Pony Turnout								
	Y = YES M = MANDATORY N = NO								
Age	From the beginning of the calendar year in which it turns 3-5 years (rising 3-5). Rising 3-4 on Chief Coach approval	Υ		Unshod	Y				
	From the beginning of the calendar year in which it turns 2 years (rising 2)	N		Shod with even numbers on hooves i.e. 2 shoes on front only / 2 shoes on back / 4 shoes	Y				
	A horse / pony older than 20 years, club and Coach Coordinator approved	Υ	Care	Picked out	M				
Blood (Wet / Dry) (Mouth / Nostrils / Spur Area)	Gear Checker must report to Chief Coach for their deliberation as to whether the combination may continue			Shod with uneven numbers on hooves i.e. 1 shoe, 3 shoes	N				
Injuries (Swellings, wounds, injuries)	Gear Checker must report to Chief Coach for their deliberation as to whether the combination may con	tinue	Hooves and Hoof Care	Loose / Risen clenches / Severely split / Severely chipped / Lack of recent care	N				
	Gear Checker must report to Chief Coach for their deliberation as to			Hoof boots of any brand/make must have at least 2 means of attachment	Y				
Lameness	whether the combination may conf	tinue	Whiskers	Horses with shaved or trimmed whiskers will NOT be Permitted to compete or take part in any Pony Club Activity (enforced July 2021)	N				

	Sa	ddle	ery	
	Y = YES M = MA	AND	ATORY N	= NO
Australian Che	eker	Υ	Running or	Draw Reins N
Bit Guards		Υ		
Breastplates		Υ	•	Attached to bit - Y
Bits/Bitless	See the back of these Precis/bitless permitte	d		• Two reins - Y
			Riding Reins	Equalisers – YRoundings - Y
Bridle	Leather – Y Synthetic – Y			
	English style - YBarcoo / Stock - Y			English style (Dressage / All Purpose / Jump) - Y
	Bosal /Hackamore / Bitless – N			Western style – Y Horn permitted but no jumping over 30cm
Bridle Type	Micklem / Ergonomic style, no clips, with throat lash, no elastic inserts Y		Saddle	Stock / Poley – Y Not suitable for high jumping
				Pony pad / Child / Wintec Kid (rider <7yrs) — Y
				Treeless - Y * see Appendix 9 in Rules
Chin Straps	(bridle)	Y	Stirrup	Metal (inc Aluminium) or carbon polymer - Y
Cruppers		Υ	Irons	 Pure Nickel – Y Black / silver / brass / colour – Y

Roll Fly Veils (hors	Bonnets / Compression Hood Shadow	Y Y Y Y		 Straight / Fillis / Safety Irons – Y Peacock Irons – Y Hinged Spring / Kwik Outs – Y Bostock's – Y Toe stoppers – Y Clogs, rider 7yrs or under – Y 	
Horse Bandages	General Purpose /Polo Bandages - with padding, using a blanket stitch from top to bottom. (Taped not permitted)	Y	Saddle Cloth/s	Club / zone colours, edging in club or zone colours, white. A maximum of two saddlecloths, or: One saddle cloth with or without a riser pad A cool mesh pad/gel used with either of the above options	Y
Horse Boots		Y			
Market Harboro	ugh or German Martingale	N	Stirrup	When the broadest part of the boot is in the stirrup iron, there must be a minimum total g	gap
Martingales		Y	Iron Fit	of 1.5cm, a maximum total gap of 2cm between	
Monkey Grips		Y		Sociality Sul	
Running or Drav	v Reins	N	Whips	Pony under 14.2hh up to 100cm Pony/Horse over 14.2hh up to 120cm	Υ











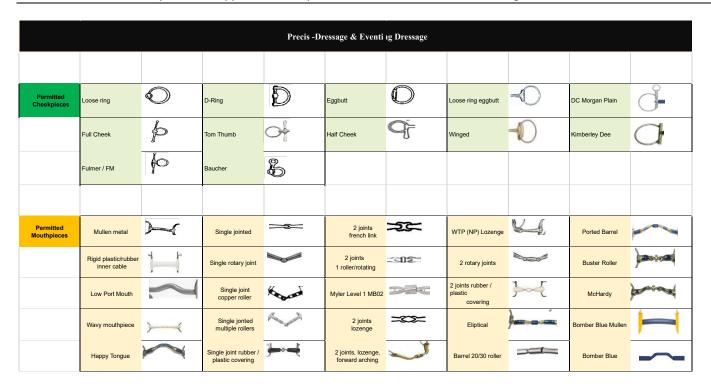
Precis (SUMMARY of the RULES) - Dressage **Rider Uniform and Attire** Y = YES M = MANDATORY N = NOMedic Alert Style Bracelet / band Air Vest Υ Mobile phones -whilst mounted Jodhpurs / Breeches / Beige / Fawn / Bone / Υ **Body Protectors** M Trousers / Moleskins White/Black/Navy English style, black/brown in V-necked, club or zone colours, colour, smooth tread, short or **Boots** M Jumper M sleeveless / full sleeves long Chaps / Gaiters Leather, Leather-like Υ Logos **PC Riders** Suede, Velvet, Felt -must have a Chappettes Υ Nails - Long nails zip fastener Formal Pony Club Uniform M PC Badge When worn, with proficiency disc Glasses Υ Polo / Rugby tops When worn, with long sleeves Rider dressed to ride with gear must not weigh more than 20% Gloves Y Rider Weight of horse/pony's weight Hair below shoulder level must be Short sleeve, worn under long tied back neatly so it does not Hair of Rider M Shirts sleeve jumper. Club or zone obscure any competition colours numbers ASNZS3838 2006 / ARB HS with SAI Global mark / PAS 015 with BSI Kitemark / VG1 01.040: 2014-12 with BSI Kitemark / ASTM F1163: 2004a or 04a with Long sleeve with or without **Approved Helmet** SEI mark / SNELL E2001 / Shirts M M jumper / vest. Club or zone EN1384 with CE mark year of Standards colours manufacture 2014 or 2015 only. Resitol ride safe Smooth, shank no more than 4.5cm, point down and to the **Helmet Peaks** Permitted Υ Spurs rear (measure from back of boot) Studs less than 5mm Sunglasses Jewellery: Earrings Studs more than 5mm - must be taped over, no other type of Υ M Jewellery: Earrings Ties Club / zone colours earring is permitted

Jewellery: Necklaces		N	Wet Weather Gear- no loose flapping parts (including	
Jewellery: <i>Rings</i> Jewellery: <i>Watches</i>	Must wear gloves/be taped Normal wristwatches – No smart watches permitted	Y	hoods) that could frighten a horse or snag on objects	Y

	Horse / Pony Turnout							
	Y = YES M = MANDATORY N = NO							
	From the beginning of the calendar year in which it turns 5 years (rising 4).	Y		Unshod	Y			
Age	From the beginning of the calendar year in which it turns 4 years (rising 4) or younger	N		Shod with even numbers on hooves i.e. 2 shoes on front only / 2 shoes on back / 4 shoes	Y			
				Picked out	M			
Blood (Wet / Dry) (Mouth / Nostrils /Spur Area)	Gear Checker must report to Judge / TD / Ground Jury for their deliberation as to whether the combination may continue		Hooves and Hoof Care	Shod with uneven numbers on hooves i.e. 1 shoe, 3 shoes	N			
Injuries (Swellings, wounds, injuries)	Gear Checker must report to Judge / TD / Ground Jury for their deliberation as to whether the combination may continue			Loose / Risen clenches / Severely split / Severely chipped / Lack of recent care	N			
	Gear Checker must report to Judge / TD / Ground Jury for their deliberation as to whether the combination may continue			Hoof boot with exposed heel bulbs (e.g. Scoot Boots) – must be all black	Y			
Lameness			Mane & Forelock	Plaiting is optional (unless stated otherwise in entry pack)	Y			
Lameness			Whiskers	Horses with shaved or trimmed whiskers will NOT be Permitted to compete or take part in any Pony Club Activity (enforced July 2021)	N			

	Saddlery					
	Y = YES M = I	MAND	ATORY N	N = NO		
Australian Ch	neeker	N	Running or	r Draw Reins	N	
Bit Guards		N				
Breastplates		Y		 Attached directly to bit - Y 		
Bits/Bitless	See the back of these Precis/bitless permitted. Need 2 rally approval/sign off from chief coach		Riding Reins	 Double bridle where permitted, two reins - Y Equalisers – N Roundings - N 	1	
Bridle	Leather – Y Synthetic – Y					

Bridle Type	 English style - Y Barcoo / Stock - Y Bosal /Hackamore / Bitless - N Micklem / Ergonomic style, no clips, with the lash, no elastic inserts Y 	roat	Saddle	 English style (Dressage / All Purpose / Jump) - Y Western style – Y Horn Permitted Stock / Poley – Y Pony pad / Child / Wintec Kid (rider <7yrs) – Y Treeless - Y * see Appendix 9 in Rules
Chin Straps (bridle) Cruppers		N Y N	Stirrup	 Metal (inc Aluminium) or carbon polymer - Y Pure Nickel – Y Black / silver / brass / colour – Y Straight / Fillis / Safety Irons – Y Peacock Irons – Y
_		N N	Irons	 Hinged Spring / Kwik Outs – Y Bostock's – Y Toe stoppers – Y Clogs, rider 7yrs or under – Y
Horse Bandages	General Purpose /Polo Bandages - with padding, using a blanket stitch from top to bottom. (Taped not permitted)	N	Saddle Cloth/s	Club / zone colours, edging in club or zone colours, white. A maximum of two saddlecloths, or: One saddle cloth with or without a riser pad A cool mesh pad/gel used with either of the above options
Horse Boots	s	N		
Market Har	borough or German Martingale	N	Stirrup	When the broadest part of the boot is in the stirrup iron, there must be a minimum total of
Martingales	5	N	Iron Fit	1.5cm, a maximum total gap of 2cm, between boot and bar
Monkey Gri	Monkey Grips			
any lower s	Noseband – If noseband is used with any bit with a chain, any lower strap must be removed. (eg. Hanoverian, Drop, Grackle etc. noseband)		Whips	Ponies under 14.2hh up to 100cm Pony/Horse 14.2hh and over up to 120cm a
Running or	Draw Reins	N		,











Precis (SUMMARY of the RULES) – Musical Ride / Fancy Dress / Pas de Deux / Freestyle **Rider Uniform and Attire** Y = YESM = MANDATORY N = NOMedic Alert Style Bracelet / band Air Vest Y Mobile phones -whilst mounted Jodhpurs / Breeches / Beige / Fawn / Bone / White Υ **Body Protectors** Trousers / Moleskins /Black/Navy/ Colours English style, black/brown in V-necked, club or zone colours, colour, smooth tread, short or **Boots** Υ Jumper sleeveless / full sleeves long Chaps / Gaiters Leather, Leather-like Υ **PC Riders** Υ Logos Safe. Rider can fall free off horse. Costumes Riders Shoulders must be Υ Nails - Long nails covered. Suede, Velvet, Felt –must have a zip fastener. Υ Chappettes PC Badge When worn, with proficiency disc Formal Pony Club Uniform Υ Polo / Rugby tops When worn, with long sleeves Glasses Υ Rider dressed to ride with gear must not weigh more than 20% Rider Weight of horse/pony's weight Gloves Υ Hair below shoulder level must Short sleeve, worn under long be tied back neatly so it does not Υ Hair of Rider Shirts sleeve jumper. Club or zone obscure any competition colours numbers ASNZS3838 2006 / ARB HS with SAI Global mark / PAS 015 with BSI Kitemark / VG1 01.040: 2014-12 with BSI Kitemark / ASTM F1163: Long sleeve with or without 2004a or 04a with SEI mark / Approved Helmet M Shirts jumper / vest. Club or zone SNELL E2001 / EN1384 with CE Standards colours mark year of manufacture 2014 or 2015 only. SNELL (E SAIGLOBAL Resitol ride safe Permitted Smooth, shank no more than

Y

Spurs

Sunglasses

Helmet Peaks

Jewellery: Earrings

Studs less than 5mm

4.5cm, point down and to the

rear (measure from back of

boot)

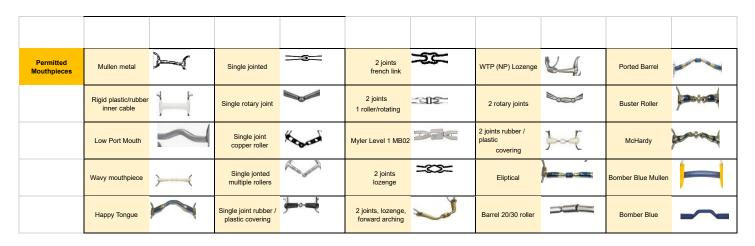
Jewellery: <i>Earrings</i>	Studs more than 5mm - must be taped over, no other type of earring is permitted	Y	Ties	Club / zone colours	Y
Jewellery: Necklaces		N		loose flapping parts (including en a horse or snag on objects	Y
Jewellery: Rings	Must wear gloves/be taped	Υ			
Jewellery: Watches	Normal wristwatches – No smart watches permitted				

	Horse / Pony Turnout							
Y = YES M = MANDATORY N = NO								
	From the beginning of the calendar year in which it turns 5 years (rising 4).		Unshod	Y				
Age	From the beginning of the calendar year in which it turns 4 years (rising 4) or younger	N		Shod with even numbers on hooves i.e. 2 shoes on front only / 2 shoes on back / 4 shoes	Y			
	Gear Checker must report to Judge / TD / Ground Jury for their deliberation as to whether the combination may continue			Picked out	M			
Blood (Wet / Dry) (Mouth / Nostrils / Spur			Hooves and hoof Care	Shod with uneven numbers on hooves i.e. 1 shoe, 3 shoes	N			
Area)				Loose / Risen clenches / Severely split / Severely chipped / Lack of recent care	N			
Injuries (Swellings, wounds, injuries)	Gear Checker must report to Judge / TD , Ground Jury for their deliberation as to whether the combination may continue	liberation as to		Hoof boot with exposed heel bulbs (e.g. Scoot Boots) – must be all black	Y			
	Gear Checker must report to Judge / TD /	ort to ludge / TD /		Plaiting optional (unless stated otherwise in entry pack)	Y			
Lameness	Ground Jury for their deliberation as to whether the combination may continue		Whiskers	Horses with shaved or trimmed whiskers will NOT be Permitted to compete or take part in any Pony Club Activity (enforced July 2021)	N			


Saddlery						
Y = YES M = MANDATORY N = NO						
Australian Cheeker	Y	Running or Draw Reins				
Bit Guards	N	Riding	Attached directly to bit - Y			
Breastplates	Y	Reins	Double bridle where permitted, two reins -	Y		

Bits/ Bitless Bridle	See the back of these Precis/bitless permitted Need 2 rally approval/sign off from chief coach Leather – Y Synthetic – Y			 Equalisers – N Roundings - N 		
Bridle Type	 English style - Y Barcoo / Stock - Y Bosal /Hackamore / Bitless - N Micklem / Ergonomic style, no clips, with throat lash, no elastic inserts Y 		Saddle	 English style (Dressage / All Purpose / Jump) Western style - Y Horn Permitted Stock / Poley - Y Pony pad / Child / Wintec Kid (rider <7yrs) - Treeless - Y * see appendix 9 in rules 		
Chin Straps (bridle)		N		Metal (inc Aluminium) or carbon polymer - '	Y	
Cruppers		Y	Stirrup	• Pure Nickel – Y		
Curb Straps /	Curb Straps / Chain		Irons	 Black / silver / brass / colour – Y Straight / Fillis / Safety Irons – Y 		
Ear Covers / E	Ear Covers / Bonnets			Peacock Irons – Y		
Fly Veils (horse)		N		Hinged Spring / Kwik Outs – Y		
Anti Grazing/	Anti Grazing/Grass Reins/Balance Rein			 Bostock's – Y Toe stoppers – Y Clogs, rider 7yrs or under – Y Club / zone colours, edging in club or zone colours, white. 		
Horse Bandages	General Purpose /Polo Bandages - with padding, using a blanket stitch from top to bottom. (Taped not permitted)	Y	Saddle Cloth/s	A maximum of two saddlecloths, or: One saddle cloth with or without a riser pad A cool mesh pad/gel used with either of the above options	Υ	
Horse Boots		Y				
Market Harbo	orough or German Martingale	N	Stirrup	When the broadest part of the boot is in th stirrup iron, there must be a minimum total		
Martingales	Martingales		Iron Fit	1.5cm, a maximum total gap of 2cm, between boot and bar		
Monkey Grip	S	Y		DOOL AND DAI		
Noseband		Y	Mhina	Ponies under 14.2hh up to 100cm	Υ	
Running or D	raw Reins	N	Whips	Pony/Horse 14.2hh and over up to 120cm	•	

	Precis -Dressage & Eventi 1g Dressage									
Permitted Cheekpieces	Loose ring		D-Ring	Ð	Eggbutt		Loose ring eggbutt	\triangleleft	DC Morgan Plain	
	Full Cheek	þ	Tom Thumb	0	Half Cheek	9	Winged		Kimberley Dee	a
	Fulmer / FM	Ю	Baucher	B						











Precis (SUMM	Precis (SUMMARY of the RULES) – Eventing Dressage									
Rider Uniform and Attire										
Y = YES M = MANDATORY N = NO										
Air Vest			Medic Alert Style Brace Mobile phones –whilst		Y N					
Body Protectors		Y	Jodhpurs / Breeches / Beige / Fawn / Bone / Trousers / Moleskins White/Black/Navy		М					
Boots	English style, black/brown in colour, smooth tread, short or long	M	Jumper	V-necked, club or zone colours, sleeveless / full sleeves	M					
Chaps / Gaiters	Leather, Leather-like	Υ	Logos	PC Riders	N					
Chappettes	Suede, Velvet, Felt –must have a zip fastener	Υ	Nails - Long nails		Υ					
Formal Pony Club Uniform		M	PC Badge	When worn, with proficiency disc	Y					
Glasses	Glasses		Polo / Rugby tops	When worn, with long sleeves	N					

Gloves		Y	Rider Weight	Rider dressed to ride with gear must not weigh more than 20% of horse/pony's weight	Υ
Hair of Rider	Hair below shoulder level must be tied back neatly so it does not obscure any competition numbers	M	Shirts	Short sleeve, worn under long sleeve jumper. Club or zone colours	Υ
Approved Helmet Standards	ASNZS3838 2006 / ARB HS with SAI Global mark / PAS 015 with BSI Kitemark / VG1 01.040: 2014-12 with BSI Kitemark / ASTM F1163: 2004a or 04a with SEI mark / SNELL E2001 / EN1384 with CE mark year of manufacture 2014 or 2015 only.	M	Shirts	Long sleeve with or without jumper / vest. Club or zone colours	М
Helmet Peaks	Permitted	Υ	Spurs	Smooth, shank no more than 4.5cm, point down and to the rear (measure from back of boot)	Υ
Jewellery: Earrings	Studs less than 5mm	Y	Sunglasses		Y
Jewellery: <i>Earrings</i>	Studs more than 5mm - must be taped over, no other type of earring is permitted	Υ	Ties	Club / zone colours	M
Jewellery: Necklaces	Jewellery: <i>Necklaces</i>			loose flapping parts (including en a horse or snag on objects	Y
Jewellery: <i>Rings</i> Jewellery: <i>Watches</i>	Must wear gloves/be taped Normal Wristwatches – No smart watches permitted	Υ	Competition number ar Bridle number and or so visible on both sides of	addlecloth number must be	M


	Horse /	Pon	y Turnout					
	Y = YES M = MANDATORY N = NO							
	From the beginning of the calendar year in which it turns 5 years (rising 4).	Υ		Unshod	Y			
Age	From the beginning of the calendar year in which it turns 4 years (rising 4) or			Shod with even numbers on hooves i.e. 2 shoes on front only / 2 shoes on back / 4 shoes	Υ			
	younger			Picked out	M			
Blood (Wet / Dry) (Mouth / Nostrils / Spur Area)	Gear Checker must report to Judge / TD / Ground Jury for their deliberation as to whether the combination may continue	for their deliberation as to combination may continue r must report to Judge / TD / for their deliberation as to		Shod with uneven numbers on hooves i.e. 1 shoe, 3 shoes	N			
Injuries (Swellings, wounds, injuries)	Gear Checker must report to Judge / TD / Ground Jury for their deliberation as to whether the combination may continue			Loose / Risen clenches / Severely split / Severely chipped / Lack of recent care	N			
				Hoof boot with exposed heel bulbs (e.g. Scoot Boots) – must be all black	Y			
Lameness	Gear Checker must report to Judge / TD / Ground Jury for their deliberation as to		Mane / Forelock	Plaiting optional (unless stated otherwise in entry pack)	Y			
Lameness	whether the combination may continue		Whiskers	Horses with shaved or trimmed whiskers will NOT be Permitted to compete or take part in any Pony Club Activity (enforced July 2021)	N			

		Saddle	ery			
	Y = YES	MAND	ATORY	N = NO		
Australian Ch	eeker	N	Running	or Draw Reins	N	
Bit Guards		N				
Breastplates		Υ				
Bits /Bitless	See the back of these Precis/bitless permitted. Need 2 rally approval/sign off from chief coach		Riding Reins	 Attached directly to bit - Y Equalisers - N Roundings - N 		
Bridle	Leather – Y Synthetic – Y					
 English style - Y Barcoo / Stock - Y Bosal /Hackamore / Bitless - N Micklem / Ergonomic style, no clips, with throat lash, no elastic inserts Y 		nroat	Saddle	 English style (Dressage / All Purpose / Jump) Western style – Y Horn Permitted Stock / Poley – Y Pony pad / Child / Wintec Kid (rider <7yrs) – Treeless - Y * see appendix 9 in rules 		
Chin Strap	s (bridle)	N		Metal (inc Aluminium) or carbon polymer - `	Y	
Cruppers	Cruppers		Stirrup	 Pure Nickel – Y Black / silver / brass / colour – Y 		
Curb Straps / Chain		N	Irons	 Straight / Fillis / Safety Irons – Y Peacock Irons – Y 		
Ear Covers	/ Bonnets	Υ		Hinged Spring / Kwik Outs – Y		

Fly Veils (horse)	N		Bostock's – Y	
	Anti Grazing/Grass Reins/Balance reins- *Exception Riders 12 years and under may use at competitions			 Toe stoppers – Y Clogs, rider 7yrs or under – Y 	
Horse Bandages	General Purpose /Polo Bandages - with padding, using a blanket stitch from top to bottom. (Taped not permitted)	N	Saddle Cloth/s	Club / zone colours, edging in club or zone colours, white. A maximum of two saddlecloths, or: One saddle cloth with or without a riser pad A cool mesh pad/gel used with either of the above options	M
Horse Boots		N		When the broadest part of the boot is in the stirrup iron, there must be a minimum total of	
Market Hark	oorough or German Martingale	N	Stirrup	1.5cm, a maximum total gap of 2cm, between l	
Martingales		N	Iron Fit	and bar	
Monkey Grip	Monkey Grips				
Noseband	Noseband			Pony under 14.2hh up to 100cm Pony/Horse over 14.2hh up to 120cm	
Running or [Running or Draw Reins		Whips		

				Precis -Dre	ssage & Eventi	ıg Dressage				
Permitted Cheekpieces	Loose ring		D-Ring	D	Eggbutt		Loose ring eggbutt	\triangleleft	DC Morgan Plain	
	Full Cheek	þ	Tom Thumb	0	Half Cheek	9	Winged		Kimberley Dee	a
	Fulmer / FM	fo	Baucher	B						
Permitted Mouthpieces	Mullen metal		Single jointed	==	2 joints french link	⊃3E=	WTP (NP) Lozenge	VJ.	Ported Barrel	
	Rigid plastic/rubber inner cable		Single rotary joint		2 joints 1 roller/rotating	ાદ	2 rotary joints		Buster Roller	-
	Low Port Mouth	~	Single joint copper roller	Rose	Myler Level 1 MB02		2 joints rubber / plastic covering	}~{	McHardy	Service
	Wavy mouthpiece	>	Single jonted multiple rollers		2 joints lozenge	=∞ =	Eliptical		Bomber Blue Mullen	
	Happy Tongue		Single joint rubber / plastic covering)	2 joints, lozenge, forward arching		Barrel 20/30 roller		Bomber Blue	~









Precis (SUMMAR)	of the RULES) – Eventing Cross (Cross Country / XC Trainin	ng	
	Pideati	Da				
			n and Attire DATORY N = NO			
Air Vest	1-163 101-	Y	Medic Alert Style Bracelet / band Medical armband – recommended only Mobile phones –whilst mounted			
Body Protectors – Beta :2009 or Beta:2018 – Level 3 EN13158:2009 and EN13158:2018 Level 3			Jodhpurs / Breeches / Trousers / Moleskins	Beige / Fawn / Bone / White/Black /Navy	Y	
Boots	English style, black/brown in colour, smooth tread, short or long	M	Jumper	V-necked, club or zone colours, sleeveless / full sleeves	Y	
Chaps / Gaiters	Leather, Leather-like	Y	Logos	PC Riders	N	
Chappettes	Suede, Velvet, Felt –must have a zip fastener	Y	Nails - Long nails		Y	
Formal Pony Club Ui	niform	Y	PC Badge	When worn, with proficiency disc	Υ	
Glasses		Υ	Polo / Rugby tops When worn, with long slee		Υ	
Gloves		Y	Rider Weight	Rider dressed to ride with gear must not weigh more than 20% of horse/pony's weight	Υ	
Hair of Rider	Hair below shoulder level must be tied back neatly so it does not obscure any competition numbers	M	Shirts	Short sleeve, worn under long sleeve jumper. Club or zone colours	Y	
Approved Helmet Standards	ASNZS3838 2006 / ARB HS with SAI Global mark / PAS 015 with BSI Kitemark / VG1 01.040: 2014-12 with BSI Kitemark / ASTM F1163: 2004a or 04a with SEI mark / SNELL E2001 / EN1384 with CE mark year of manufacture 2014 or 2015 only.	М	Shirts	Long sleeve with or without jumper / vest. Club or zone colours	Υ	


	Resitol ride safe				
Helmet Peaks	Permitted	Υ	Spurs	Smooth, shank no more than 4.5cm, point down and to the rear (measure from back of boot)	Y
Jewellery: Earrings	Studs less than 5mm	Y	Sunglasses		Y
Jewellery: <i>Earrings</i>	Studs more than 5mm - must be taped over, no other type of earring is permitted	Y	Ties	Club / zone colours	Υ
Jewellery: Necklaces		N	Wet Weather Gear –no loose flapping parts (including hoods) that could frighten a horse or snag on objects		Υ
Jewellery: <i>Rings</i> Jewellery: <i>Watches</i>	Must wear gloves/be taped	Υ	Competition number and bib A4 Size		M
	Normal and stopwatches – No smart watches permitted.		Bridle number and or son both sides of the ho	saddlecloth number must be visible orse	

	Hoi	rse / I	Pony Turnou	t						
	Y = YES M = MANDATORY N = NO									
	From the beginning of the calendar year in which it turns 5 years (rising 4).	Y			Unshod	Y				
Age	From the beginning of the calendar year in which it turns 4 years (rising 4) or younger			Shod with even numbers on hooves i.e. 2 shoes on front only / 2 shoes on back / 4 shoes	Y					
					Picked out	М				
Blood (Wet / Dry) (Mouth / Nostrils / Spur Area)	Ground Jury for their deliberation as	Gear Checker must report to Judge / TD / Ground Jury for their deliberation as to whether the combination may continue		and	Shod with uneven numbers on hooves i.e. 1 shoe, 3 shoes	N				
Injuries (Swellings, wounds, injuries)	Gear Checker must report to Judge / Ground Jury for their deliberation as whether the combination may continuous	s to			Loose / Risen clenches / Severely split / Severely chipped / Lack of recent care	N				
	Gear Checker must report to Judge / Ground Jury for their deliberation as whether the combination may continuous	s to			Hoof boot with exposed heel bulbs (e.g. Scoot Boots) – must be all black	Υ				
Lameness			Whiskers		Horses with shaved or trimmed whiskers will NOT be Permitted to compete or take part in any Pony Club Activity (enforced July 2021)	N				


	Saddlery								
	Y = YES M = MANDATORY N = NO								
Australian Ch	eeker	Y	Running	or Draw Reins	N				
Bit Guards		Υ							
Breastplates		Υ		Attached directly to bit - Y					
Bits/Bitless	See the back of these Precis/bitless permitted. Need 2 rally approval/sign off from chief coach		Riding Reins	 Two reins – Y Equalisers – Y Roundings - Y 					
Bridle	Leather – Y Synthetic – Y								
Bridle Type	 English style - Y Barcoo / Stock - Y Bosal /Hackamore / Bitless - N Micklem / Ergonomic style, no clips, with throa lash, no elastic inserts Y 		Saddle	 English style (Dressage / All Purpose / Jump Western style - Y No horn permitted Stock / Poley - Y Not suitable for high jump Pony pad / Child / Wintec Kid (rider <7yrs) - Treeless - Y * see appendix 9 in rules 	oing				
Chin Straps (bridle)		Υ	Stirrup	Metal (inc Aluminium) or carbon polymer - Y					
Cruppers		Y	Irons	• Pure Nickel – Y					

Curb Straps / Chain	Y	Black / silver / brass / colour – Y Chailet / Fillip / Coffee long - Y
Ear Covers / Bonnets / Compression Hood Shadow Roll	Y	 Straight / Fillis / Safety Irons – Y Peacock Irons – Y Hinged Spring / Kwik Outs – Y
Fly Veils (horse)	N	Bostock's – Y
Anti Grazing/Grass Reins/Balance reins- *Exception Riders 12 years and under may use at competitions	N	Toe stoppers – YClogs, rider 7yrs or under – Y

Jumps car	n be no higher than 30cm					
Horse Bandages	General Purpose /Polo Bandages - with padding, using a blanket stitch from top to bottom. (Taped not permitted)	N	Saddle Cloth/s	Club / zone colours, edging in club or zone colours, white. A maximum of two saddlecloths, or: One saddle cloth with or without a riser pad A cool mesh pad/gel used with either of the above options	Y	
Horse Boots	Horse Boots					
Market Harb	Market Harborough or German Martingale		Stirrup	When the broadest part of the boot is in the stirrup iron, there must be a minimum total of		
Martingales		Y	Iron Fit 1.5cm, a maximum total gap of 2cm, betw			
Monkey Grip	Monkey Grips			boot and bar		
Noseband –If noseband is used with any bit with a chain, any lower strap must be removed. (eg. Hanoverian, Drop, Grackle etc. noseband)		Υ	Whips	General purpose whip to 75cm with flap		
Running or D	Running or Draw Reins					











Precis (SUMMARY of the RULES) - Tetrathlon - Running / Shooting / Swimming **Athlete Uniform and Attire** Y = YES M = MANDATORY N = NOMedic Alert Style Bracelet / band **YN** Bib number / arm number (running and shooting) M Mobile phones Υ Υ Glasses / Sunglasses Nails - Long Nails Jewellery: Earrings Studs less than 5mm Υ Wet Weather Gear Υ Required for Running and Studs more than 5mm - must be Shooting Phase. Waist of taped be taped over, no other type Jewellery: Earrings competitor not to be exposed. of earring is permitted Tetrathlon - LS Polo Club colours. Υ Jewellery: Necklaces Ν Shirts / Rugby Tops Singlets may be worn for running phase only Υ Jewellery: Rings Must wear gloves/be taped Permitted for Running Phase. Grease/oil or similar on the Tetrathlon – Singlets Waist of competitor not to be body is not permitted. exposed. Club colours. Wetsuits are not permitted. Devices or swimsuits that may Tetrathlon -Υ M Spikes are permitted give an unfair advantage not **Swimming Attire** Shoes –running phase permitted. Swimming Steward adjudicates Enclosed shoes that do not cover Shoes – shooting phase this matter. the anklebone

Showman – Riders can present in formal pony club uniform or show attire

Rider Uniform and Attire							
	Y = YES M = N	MANE	OATORY N = NO				
Air Vest		Y	Medic Alert Style Brace Mobile phones – Whils		Y N		
Body Protectors		Υ	Jodhpurs / Breeches / Trousers / Moleskins	Beige / Fawn / Bone / White /Black/Navy	М		
Boots	English style, black/brown in colour, smooth tread, short or long	М	Jumper	V-necked, club or zone colours, sleeveless / full sleeves	M		
Chaps / Gaiters	Leather, Leather-like	Y	Logos	PC Riders	N		
Chappettes	Suede, Velvet, Felt –must have a zip fastener	Υ	Nails - Long nails		Y		
Formal Pony Club Uni	form	Y	PC Badge	When worn, with proficiency disc	Y		
Glasses		Y	Polo / Rugby tops	When worn, with long sleeves	N		
Gloves		Υ	Rider Weight	Rider dressed to ride with gear must not weigh more than 20% of horse/pony's weight	Υ		
Hair of Rider	Hair below shoulder level must be tied back neatly so it does not obscure any competition numbers	M	Shirts	Short sleeve, worn under long sleeve jumper. Club or zone colours	Y		
Approved Helmet Standards	ASNZS3838 2006 / ARB HS with SAI Global mark / PAS 015 with BSI Kitemark / VG1 01.040: 2014-12 with BSI Kitemark / ASTM F1163: 2004a or 04a with SEI mark / SNELL E2001 / EN1384 with CE mark year of manufacture 2014 or 2015 only. Resitol ride safe	M	Shirts	Long sleeve with or without jumper / vest. Club or zone colours	M		
Helmet Peaks	Permitted	Y	Spurs Smooth, shank no more than 4.5cm, pointing down and to the rear		Υ		
Jewellery: Earrings	Studs less than 5mm	Y	Sunglasses		Y		
Jewellery: <i>Earrings</i>	Studs more than 5mm - must be taped over, no other type of earring is permitted	Y	Ties	Club / zone colours	M		

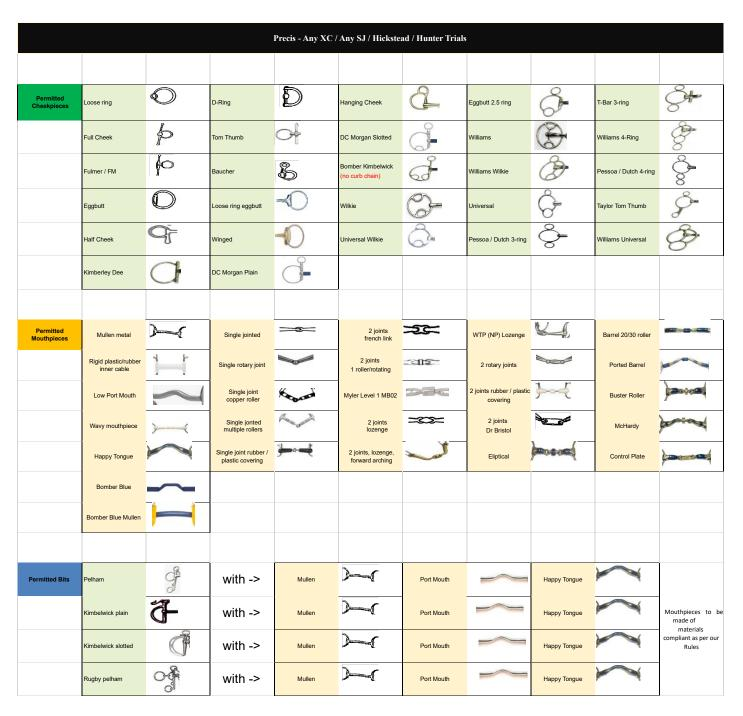
Jewellery: Necklaces		N	Wet Weather Gear –no loose flapping parts (including hoods) that could frighten a horse or snag on objects	Y
Jewellery: <i>Rings</i> Jewellery: <i>Watches</i>	Must wear gloves/be taped Normal Wristwatches – No smart watches permitted	Y	Competition number and bib *Eventing only* A4 Size Bridle number and or saddlecloth number must be visible on both sides of the horse	М

	Horse / Pony Turnout							
	Y = YES M = MANDATORY N = NO							
	From the beginning of the calendar year in which it turns 5 years (rising 4).	Υ		Unshod	Υ			
Age	From the beginning of the calendar year in which it turns 4 years (rising	N		Shod with even numbers on hooves i.e. 2 shoes on front only / 2 shoes on back / 4 shoes	Y			
	4) or younger			Picked out	М			
Blood (Wet / Dry) (Mouth / Nostrils / Spur Area)	Gear Checker must report to Judge / TD / Ground Jury for their deliberation as to whether the combination may continue		Hooves and Hoof Care	Shod with uneven numbers on hooves i.e. 1 shoe, 3 shoes	N			
Injuries (Swellings, wounds, injuries)	Gear Checker must report to Judge / TD / Ground Jury for their deliberation as to whether the combination may continue	r deliberation as to		as to		Loose / Risen clenches / Severely split / Severely chipped / Lack of recent care	N	
	Coor Cheeler movet report to Judge / TD /			Hoof boot with exposed heel bulbs (e.g. Scoot Boots) – must be all black	Y			
Lameness	Gear Checker must report to Judge / TD / Ground Jury for their deliberation as to whether the combination may continue		Whiskers	Horses with shaved or trimmed whiskers will NOT be Permitted to compete or take part in any Pony Club Activity (enforced July 2021)	N			


	Saddlery						
	Y = YES M = MANDATORY N = NO						
Australian Cheeker Y			Running or Draw Reins		N		
Bit Guards		Υ					
Breastplates		Y		Attached directly to bit - Y			
Bits /Bitless	See the back of these Precis/bitless permitted Need 2 rally approval/sign off from chief coach		Riding Reins	 Two reins – Y Equalisers – Y Roundings - Y 			
Bridle	Leather – Y Synthetic – Y						

Bridle Type	 English style - Y Barcoo / Stock - Y Bosal /Hackamore / Bitless - N Micklem / Ergonomic style, no clips, with the lash, no elastic inserts Y 	Barcoo / Stock - Y Bosal /Hackamore / Bitless — N Micklem / Ergonomic style, no clips, with throat		 English style (Dressage / All Purpose / Jump) Y Western style - Y No horn permitted Stock / Poley - Y Not suitable for high jumping Pony pad / Child / Wintec Kid (rider <7yrs) - Y Treeless - Y * see Appendix 9 in Rules
Chin Straps	n Straps (bridle)			Metal (inc Aluminium) or carbon polymer - Y
Cruppers		Y		 Pure Nickel – Y Black / silver / brass / colour – Y
Curb Strap	Curb Straps / Chain		Stirrup	Straight / Fillis / Safety Irons – Y Peacock Irons – Y
Ear Covers / Bonnets/Compression Hood Shadow roll		Y	Irons	 Hinged Spring / Kwik Outs – Y Bostock's – Y Toe stoppers – Y
Fly Veils (horse)		N		

Riders 12	ng/Grass Reins/Balance reins- *Exception years and under may use at competitions n be no higher than 30cm	N		• Clogs, rider 7yrs or under – Y		
Horse Bandages	General Purpose /Polo Bandages - with padding, using a blanket stitch from top to bottom. (Taped not permitted)	N	Saddle Cloth/s	Club / zone colours, edging in club or zone colours, white. A maximum of two saddlecloths, or: One saddle cloth with or without a riser pad A cool mesh pad/gel used with either of the above options	M	
Horse Boots	Horse Boots			When the broadest part of the boot is in the	n the	
Market Hark	oorough or German Martingale	N	Stirrup iron, there must be a minimum 1.5cm, a maximum total gap of 2cm, b		of	
Martingales		Y		boot and bar	C11	
Monkey Grips		Υ	Winkers	They must be no bigger than 18cm long by 3cm wider		
Noseband –If noseband is used with any bit with a chain, any lower strap must be removed. (eg. Hanoverian, Drop, Grackle etc. noseband)		Y	Whips	General purpose whip to 75cm with flap	Y	
Running or I	Running or Draw Reins					











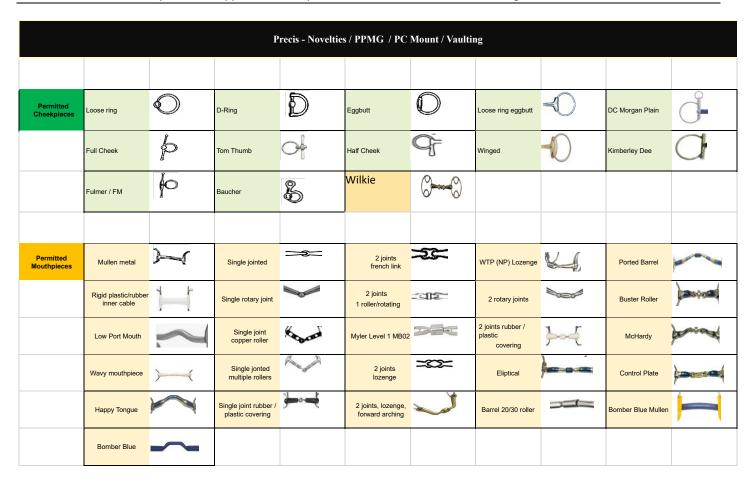
	Rider U	nifor	m and Attire					
Y = YES M = MANDATORY N = NO								
Air Vest		Υ	Medic Alert Style Bracelet / band Mobile phones –whilst mounted					
Body Protectors		Υ	Jodhpurs / Breeches / Trousers / Moleskins	Beige / Fawn / Bone / White /Black/Navy	M			
Boots	English style, black/brown in colour, smooth tread, short or long	M	Jumper	V-necked, club or zone colours, sleeveless / full sleeves	M			
Chaps / Gaiters	Leather, Leather-like	Υ	Logos	PC Riders	N			
Chappettes	Suede, Velvet, Felt –must have a zip fastener	Y	Nails - Long nails		N			
Formal Pony Club Un	ifo m	M	PC Badge - Pinned	When worn, with proficiency disc	N			
Glasses		Υ	Polo / Rugby tops	When worn, with long sleeves	N			
Gloves		Υ	Rider Weight	Rider dressed to ride with gear must not weigh more than 20% of horse/pony's weight	Υ			
Hair of Rider	Hair below shoulder level must be tied back neatly so it does not obscure any competition numbers	M	Shirts	Short sleeve, worn under long sleeve jumper. Club or zone colours	Υ			
Approved Helmet Standards	ASNZS3838 2006 / ARB HS with SAI Global mark / PAS 015 with BSI Kitemark / VG1 01.040: 2014-12 with BSI Kitemark / ASTM F1163: 2004a or 04a with SEI mark / SNELL E2001 / EN1384 with CE mark year of manufacture 2014 or 2015 only. Resitol ride safe	M	Shirts	Long sleeve with or without jumper / vest. Club or zone colours	M			
Helmet Peaks	Permitted	Y	Spurs	Smooth, shank no more than 4.5cm, point down and to the rear (measure from back of boot)	N			
Jewellery: Earrings	Studs less than 5mm	Y	Sunglasses		Y			
Jewellery: <i>Earrings</i>	Studs more than 5mm - must be taped be taped over, no other type of earring is permitted	Y	Ties	Club / zone colours	М			

Jewellery: Necklaces / Watches		N	Wet Weather Gear –no loose flapping parts (including hoods) that could frighten a horse or snag on objects	
Jewellery: Rings	Must wear gloves/be taped	Υ	Competition number	Y

	Horse / Pony Turnout							
	Y = YES M = MANDATORY N = NO							
	From the beginning of the calendar year in which it turns 5 years (rising 4).	Υ		Unshod	Y			
Age	From the beginning of the calendar year in which it turns 4 years (rising 4)	N		Shod with even numbers on hooves i.e. 2 shoes on front only / 2 shoes on back / 4 shoes	Υ			
	or younger			Picked out	M			
Blood (Wet / Dry) (Mouth / Nostrils / Spur Area)	Gear Checker must report to Judge / TD Ground Jury for their deliberation as to whether the combination may continue	,	,	Hooves and Hoof Care	Shod with uneven numbers on hooves i.e. 1 shoe, 3 shoes	N		
Injuries (Swellings, wounds, injuries)	Gear Checker must report to Judge / TD / Ground Jury for their deliberation as to whether the combination may continue			Loose / Risen clenches / Severely split / Severely chipped / Lack of recent care	N			
	Gear Checker must report to Judge / TD	/		Hoof boot with exposed heel bulbs (e.g. Scoot Boots) – must be all black	Υ			
Lameness			Whiskers	Horses with shaved or trimmed whiskers will NOT be Permitted to compete or take part in any Pony Club Activity (enforced July 2021)	N			

	Saddlery						
	Y = YES M = MANDATORY N = NO						
Australian Ch	neeker	Y					
Bit Guards		Y	_	 Attached directly to bit - Y Two reins 			
Breastplates		Υ	Riding	 Equalisers – Y Roundings – Y 			
Bits/Bitless	see the back of these Precis/bitiess permitted.		Reins	 Roundings – Y Grass Reins/Anti Grazing Strap - N Balancing Reins - Novice classes and riders under 10yrs only – Y 			
Bridle	Leather – Y Synthetic – Y						

Bridle Type	 English style - Y Barcoo / Stock - Y Bosal /Hackamore / Bitless - N Micklem / Ergonomic style, no clips, with throat lash, no elastic inserts Y 		Saddle	 English style (Dressage / All Purpose / Jump) Western style - Y No horn permitted Stock / Poley - Y Pony pad / Child / Wintec Kid (rider <7yrs) - Treeless - Y * see Appendix 9 in Rules 		
Chin Straps (bridle)	N			v	
Cruppers		Y		Metal (inc Aluminium) or carbon polymer - \(\)Pure Nickel – \(\)	•	
Curb Straps	/ Chain	N		 Black / silver / brass / colour – Y Straight / Fillis / Safety Irons – Y 		
Ear Covers / Roll	Ear Covers / Bonnets /Compression Hoods Shadow Roll		Stirrup Irons	 Straight / Fillis / Safety Irons – Y Peacock Irons - Y Hinged Spring / Kwik Outs - Y 		
Fly Veils (ho	rse)	N		Bostock's - NToe stoppers - Y		
_	Anti Grazing/Grass Reins/Balance reins- *Exception Riders 12 years and under may use at competitions			Clogs, rider 7yrs or under – Y		
Horse Bandages	General Purpose /Polo Bandages - with padding, using a blanket stitch from top to bottom. (Taped not permitted)	Y	Saddle Cloth/s	Club / zone colours, edging in club or zone colours, white. A maximum of two saddlecloths, or: One saddle cloth with or without a riser pad A cool mesh pad/gel used with either of the above options	M	
Horse Boots	Horse Boots		Stirrup Iron Fit	When the broadest part of the boot is in the stirrup iron, there must be a minimum total of 1.5cm, a maximum total gap of 2cm, between boot and bar		
Market Harb	orough or German Martingale	N				
Martingales **not permi	Martingales **not permitted when fitted with adjustable games reins**		Whips			
Monkey Grip	Monkey Grips				N	
Noseband	Noseband					
Running or D	Draw Reins	N				











Precis (SUMMARY of the RULES) – PPMG									
	Rider Uniform and Attire								
	Y = YES M = MANDATORY N = NO								
Air Vest			Medic Alert Style Bracelet / band Mobile phones –whilst mounted						
Body Protectors			Jodhpurs / Breeches / Trousers / Moleskins	Beige / Fawn / Bone / White/Black/Navy	M				
Boots	English style, black/brown in colour, smooth tread, short or long	M	Jumper	V-necked, club or zone colours, sleeveless / full sleeves	Y				

Chaps / Gaiters		Leather, Leather-like	Υ	Logos		PC Riders	N
Chappettes		Suede, Velvet, Felt –must have a zip fastener	Y	Nails – Long nails			N
Formal Pony Clu	ub Unifor	m	Y	PC Badge -Pinr	ned	When worn, with proficiency disc	N
Glasses			Y	Polo / Rugby to	ops	When worn, with long sleeves	Υ
Gloves			Υ	Rider Weight		Rider dressed to ride with gear must not weigh more than 20% of horse/pony's weight	Y
Hair of Rider		Hair below shoulder level must be tied back neatly so it does not obscure any competition numbers	M	Shirts		Short sleeve, worn under long sleeve jumper. Club or zone colours	Y
Approved Helm Standards	et	ASNZS3838 2006 / ARB HS with SAI Global mark / PAS 015 with BSI Kitemark / VG1 01.040: 2014-12 with BSI Kitemark / ASTM F1163: 2004a or 04a with SEI mark / SNELL E2001 / EN1384 with CE mark year of manufacture 2014 or 2015 only.	М	Shirts		Long sleeve with or without jumper / vest. Club or zone colours	Y
Helmet Peaks		Permitted	Y	Spurs		Smooth, shank no more than 4.5cm, point down and to the rear (measure from back of boot)	N
Jewellery: <i>Earri</i>	ngs	Studs less than 5mm	N	Sunglasses	Sunglasses		Y
Jewellery: <i>Earri</i>	ngs	Studs more than 5mm - must be taped over, no other type of earring is permitted	N	Ties		Club / zone colours	Y
Jewellery: Neck Watches	laces /		N			e flapping parts (including horse or snag on objects	Y
Jewellery: <i>Rings</i>		Must wear gloves/be taped	Y	Competition no	umber		Y
		Horse	/ Pon	y Turnout			
		Y = YES M =	MANI	DATORY N = I	NO		
Age		ne beginning of the calendar year h it turns 5 years (rising 4).	Y	Hooves and Hoof Care	Unshod		Y

	From the beginning of the calendar year in which it turns 4 years (rising 4) or younger	N		Shod with even numbers on hooves i.e. 2 shoes on front only / 2 shoes on back / 4 shoes	Υ
Blood (Wet /	Con Charles were transit to below (TD /			Picked out	M
Dry) (Mouth / Nostrils / Spur Area)	Gear Checker must report to Judge / TD / Steward for their deliberation as to whether combination may continue	r the		Shod with uneven numbers on hooves i.e. 1 shoe, 3 shoes	N
Injuries (Swellings, wounds, injuries)	Gear Checker must report to Judge / TD / Steward for their deliberation as to whether combination may continue	ard for their deliberation as to whether the		Loose / Risen clenches / Severely split / Severely chipped / Lack of recent care	N
	Gear Checker must report to Judge / TD /			Hoof boot with exposed heel bulbs (e.g. Scoot Boots) – must be all black	Υ
Lameness	Steward for their deliberation as to whether the combination may continue		Whiskers	Horses with shaved or trimmed whiskers will NOT be Permitted to compete or take part in any Pony Club Activity (enforced July 2021)	N

		Saddle	ery				
	Y = YES M = I	MAND	ATORY	N = NO			
Australian Ch	neeker	Y	Running	; or Draw Reins	N		
Bit Guards		Υ		Attached directly to bit - Y			
Breastplates		Υ		Two reinsEqualisers – Y			
Bits/Bitless	See the back of these Precis/bitless permitted. Need 2 rally approval/sign off from chief coach		Riding Reins	 Roundings – Y Grass Reins/Anti Grazing Strap - N Balancing Reins - Novice classes and riders understanding strap - Novice classes and riders under the strain of the strain o	under		
Bridle	Leather – Y Synthetic – Y			10yrs only – Y			
Bridle Type	 English style - Y Barcoo / Stock - Y Bosal /Hackamore / Bitless - N Micklem / Ergonomic style, no clips, with the lash, no elastic inserts Y 	roat	Saddle	 English style (Dressage / All Purpose / Jump) - Y Western style - Y No horn permitted Stock / Poley - Y Pony pad / Child / Wintec Kid (rider <7yrs) - Y Treeless - Y * see Appendix 9 in Rules 			
Chin Straps (bridle)	N					
Cruppers		Y		 Metal (inc Aluminium) or carbon polymer - Y Pure Nickel – Y 			
Curb Straps /	⁷ Chain	N		 Black / silver / brass / colour – Y Straight / Fillis / Safety Irons – Y 			
Ear Covers /	Ear Covers / Bonnets/Compression Hoods		Stirrup Irons	 Peacock Irons – Y Hinged Spring / Kwik Outs - Y 			
Fly Veils (hor	Fly Veils (horse)			Bostock's - N			
_	/Grass Reins/Balance reins- *Exception Riders 12 der may use at competitions	N		 Toe stoppers – Y Clogs, rider 7yrs or under – Y 			

Horse Bandages	General Purpose /Polo Bandages - with padding, using a blanket stitch from top to bottom. (Taped not permitted)	Y	Saddle Cloth/s	Club / zone colours, edging in club or zone colours, white. A maximum of two saddlecloths, or: One saddle cloth with or without a riser pad A cool mesh pad/gel used with either of the above options	M
Horse Boots	Horse Boots				
Market Harb	orough or German Martingale	N		When the broadest part of the boot is in the	
Martingales **not permit	Martingales **not permitted when fitted with adjustable games reins**		Stirrup Iron Fit	stirrup iron, there must be a minimum total of 1.5cm, a maximum total gap of 2cm, between boot and bar	
Monkey Grips		Y			
Noseband		Υ	Whips		N

			P	recis - Noveltie	s / PPMG / PC	Mount / Vaulti	ng			
Permitted Cheekpieces	Loose ring	0	D-Ring	Ð	Eggbutt	0	Loose ring eggbutt	40	DC Morgan Plain	9
	Full Cheek	þ	Tom Thumb	0	Half Cheek	9	Winged		Kimberley Dee	a
	Fulmer / FM	fo	Baucher	8	Wilkie					
Permitted Mouthpieces	Mullen metal		Single jointed	==	2 joints french link	⊅દ	WTP (NP) Lozenge		Ported Barrel	
	Rigid plastic/rubber inner cable	1	Single rotary joint		2 joints 1 roller/rotating	-আহ-	2 rotary joints		Buster Roller	
	Low Port Mouth	~	Single joint copper roller	No.	Myler Level 1 MB02		2 joints rubber / plastic covering	}~{	McHardy	paint.
	Wavy mouthpiece	>	Single jonted multiple rollers		2 joints lozenge	=====	Eliptical		Control Plate	
	Happy Tongue		Single joint rubber / plastic covering	إ	2 joints, lozenge, forward arching		Barrel 20/30 roller		Bomber Blue Mullen	
	Bomber Blue	~								









Precis (SUMMARY of the RULES) – Show Horse / Hacking										
	Rider Uniform and Attire									
	Y = YES M =	MAN	DATORY N = NO							
Air Vest		Υ	Medic Alert Style Bracelet / band Mobile phones –whilst mounted							
Body Protectors			Jodhpurs / Breeches / Trousers / Moleskins	Beige / Fawn / Bone / White/Black/Navy	M					
Boots	English style, black/brown in colour, smooth tread, short or long	М	Jumper	V-necked, club or zone colours, sleeveless / full sleeves	Y					
Chaps / Gaiters	Leather, Leather-like	Υ	Logos	PC Riders	N					
Chappettes	Suede, Velvet, Felt –must have a zip fastener	Y	Nails - Long nails		Υ					
Formal Pony Club Un	iform	Y	PC Badge	When worn, with proficiency disc	Y					
Glasses		Y	Polo / Rugby tops	When worn, with long sleeves	N					
Gloves		Υ	Rider Weight	Rider dressed to ride with gear must not weigh more than 20% of horse/pony's weight	Y					
Hair of Rider	Hair below shoulder level must be tied back neatly so it does not obscure any competition numbers		Shirts	Short sleeve, worn under long sleeve jumper. Club or zone colours	Y					

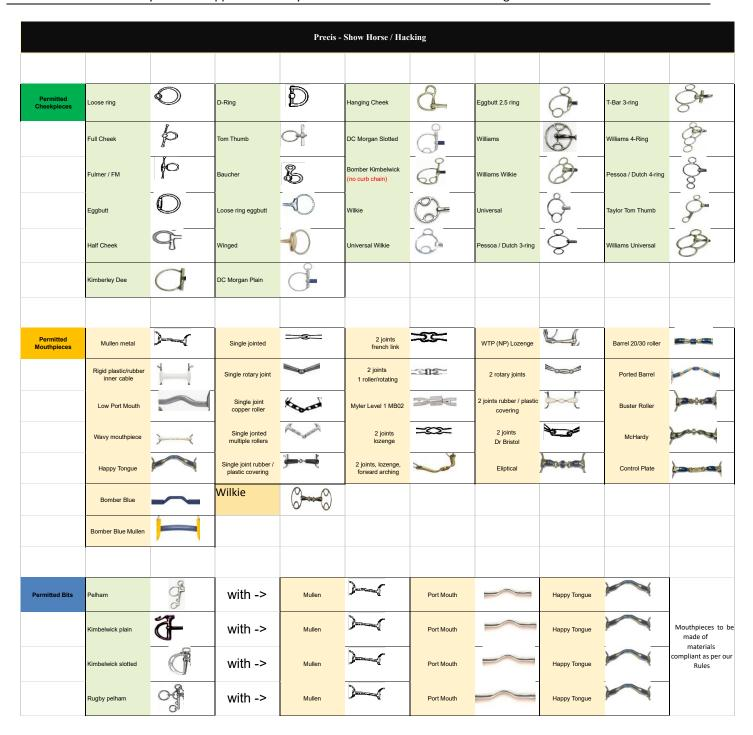
	T			T	
Approved Helmet Standards	ASNZS3838 2006 / ARB HS with SAI Global mark / PAS 015 with BSI Kitemark / VG1 01.040: 2014-12 with BSI Kitemark / ASTM F1163: 2004a or 04a with SEI mark / SNELL E2001 / EN1384 with CE mark year of manufacture 2014 or 2015 only.	M	Shirts	Long sleeve with or without jumper / vest. Club or zone colours	M
Helmet Peaks	Permitted	Y	Spurs	Smooth, shank no more than 4.5cm, point down and to the rear (measure from back of boot)	Y
Jewellery: Earrings	Studs less than 5mm	Υ	Sunglasses		Y
Jewellery: Earrings	Studs more than 5mm - must be taped over, no other type of earring is permitted	Y	Ties	Club / zone colours	Y
Jewellery: Necklaces		N		loose flapping parts (including ten a horse or snag on objects	Y
Jewellery: <i>Rings</i> Jewellery: <i>Watches</i>	Must wear gloves/be taped Normal Wristwatches – No smart watches permitted	Y			

	Horse / Pony Turnout								
	Y = YES M = MANDATORY N = NO								
Age	From the beginning of the calendar year in which it turns 5 years (rising 4).	Y		Unshod	Y				
	From the beginning of the calendar year in which it turns 4 years (rising	N		Shod with even numbers on hooves i.e. 2 shoes on front only / 2 shoes on back / 4 shoes	Y				
	4) or younger			Picked out	M				
Blood (Wet / Dry) (Mouth / Nostrils / Spur Area)	Gear Checker must report to Judge / TE Steward for their deliberation as to whether the combination may continue		Hooves and Hoof Care	Shod with uneven numbers on hooves i.e. 1 shoe, 3 shoes	N				
Injuries (Swellings, wounds, injuries)	Gear Checker must report to Judge / TD Steward for their deliberation as to whether the combination may continue			Loose / Risen clenches / Severely split / Severely chipped / Lack of recent care	N				
Lameness				Hoof boot with exposed heel bulbs (e.g. Scoot Boots) – must be all black	Y				

Gear Checker must report to Judge / TD / Steward for their deliberation as to	Mane / Forelock	Plaiting optional (Unless stated otherwise in entry pack)	Y
whether the combination may continue	Whiskers	Horses with shaved or trimmed whiskers will NOT be Permitted to compete or take part in any Pony Club Activity (enforced July 2021)	N

		Saddle	irv				
			•	N = NO			
Australian Ch	Australian Cheeker Y		Running or Draw Reins				
Bit Guards		Υ					
Breastplates		Υ		Attached directly to bit - Y			
Bits /Bitless	See the back of these Precis/bitless permitted		Riding Reins	 Attached directly to bit - Y Double bridle where permitted, two reins - Equalisers – N Roundings - N 			
Bridle	Leather – Y Synthetic – Y						
Bridle Type	 English style - Y Barcoo / Stock - Y Bosal /Hackamore / Bitless - N Micklem / Ergonomic style, no clips, with the lash, no elastic inserts Y 	nroat	Saddle	 English style (Dressage / All Purpose / Jump) Western style - Y Horn Permitted Stock / Poley - Y Pony pad / Child / Wintec Kid (rider <7yrs) - Y Treeless - Y * see Appendix 9 in Rules 			
Chin Straps (bridle)		N		Metal (inc Aluminium) or carbon polymer - Y			
Cruppers	Cruppers		Stirrup	 Pure Nickel – Y Black / silver / brass / colour – Y 			
Curb Straps /	Chain	N	Irons	 Straight / Fillis / Safety Irons – Y Peacock Irons – Y 			
Ear Covers / E	Bonnets	Y		Hinged Spring / Kwik Outs – Y			
Fly Veils (hors	se)	N		• Bostock's – Y			
_	'Grass Reins/Balance Reins- *Exception Riders under may use at competitions	N		 Toe stoppers – Y Clogs, rider 7yrs or under – Y 			
Horse Bandages	General Purpose /Polo Bandages - with padding, using a blanket stitch from top to bottom. (Taped not permitted)	N	Saddle Cloth/s	Club / zone colours, edging in club or zone colours, white. Numnahs A maximum of two saddlecloths, or: One saddle cloth with or without a riser pad A cool mesh pad/gel used with either of the above options	M		
Horse Boots	1	N					

Market Harborough or German Martingale		Stirrup Iron Fit	When the broadest part of the boot is in the stirrup iron, there must be a minimum total of	:
Martingales	N	HOHITIC	1.5cm, a maximum total gap of 2cm, between	
Monkey Grips	Y		boot and bar	
Noseband	Y	\A/I=:	Ponies under 14.2hh up to 100cm	V
Running or Draw Reins	N	Whips Pony/Horse 14.2hh and over up to 120c		Y



Bitless bridles permitted









Precis (SUMMA	Rider Uniform and Attire								
	Y = YES M =	MAN	DATORY N = NO						
Air Vest		Υ	Medic Alert Style Brace Mobile phones –whilst		Y				
Body Protectors		Υ	Jodhpurs / Breeches / Trousers / Moleskins	Beige / Fawn / Bone / White /Black/Navy	M				
Boots	English style, black/brown in colour, smooth tread, short or long	M	Jumper	V-necked, club or zone colours, sleeveless / full sleeves	M				
Chaps / Gaiters	Leather, Leather-like	Υ	Logos	PC Riders	N				
Chappettes	Suede, Velvet, Felt –must have a zip fastener	Υ	Nails - Long nails		N				
Formal Pony Club Unifor	m	M	PC Badge	When worn, with proficiency disc	Υ				
Glasses		Υ	Polo / Rugby tops	When worn, with long sleeves	N				
Gloves		Υ	Rider Weight	Rider dressed to ride with gear must not weigh more than 20% of horse/pony's weight	Y				
Hair of Rider	Hair below shoulder level must be tied back neatly so it does not obscure any competition numbers	М	Shirts	Short sleeve, worn under long sleeve jumper. Club or zone colours	Y				
Approved Helmet Standards	ASNZS3838 2006 / ARB HS with SAI Global mark / PAS 015 with BSI Kitemark / VG1 01.040: 2014-12 with BSI Kitemark / ASTM F1163: 2004a or 04a with SEI mark / SNELL E2001 / EN1384 with CE mark year of manufacture 2014 or 2015 only. Resitol ride safe	M	Shirts	Long sleeve with or without jumper / vest. Club or zone colours	M				
Helmet Peaks	Permitted	Υ	Spurs	Smooth, shank no more than 4.5cm, point down and to the rear (measure from back of boot)	N				
Jewellery: <i>Earrings</i>	Studs less than 5mm	N	Sunglasses		Y				
Jewellery: <i>Earrings</i>	Studs more than 5mm - must be taped over, no other type of earring is permitted	N	Ties	Club / zone colours	М				

Jewellery: Necklace	Jewellery: Necklaces		N		r –no loose flapping parts (including frighten a horse or snag on objects	Υ
Jewellery: Rings Jewellery: Watches Must wear gloves/be taped Normal Wristwatches – No smart watches permitted		Y				
		Horse	/ Por	ny Turnout		
		Y = YES M =	MAN	DATORY N = NO		
	Age From the beginning of the calendar year in which it turns 5 years (rising 4). From the beginning of the calendar year in which it turns 4 years (rising 4)		Υ		Unshod	Y
Age			N		Shod with even numbers on hooves i.e. 2 shoes on front only / 2 shoes on back / 4 shoes	Y
	or y	ounger			Picked out	M
Blood (Wet / Dry) (Mouth / Nostrils / Spur Area)	Stev	r Checker must report to Judge / TD vard for their deliberation as to whe combination may continue		Hooves and Hoof Care	Shod with uneven numbers on hooves i.e. 1 shoe, 3 shoes	N
Injuries (Swellings, wounds, injuries)	Stev	r Checker must report to Judge / TD ward for their deliberation as to whe combination may continue	-		Loose / Risen clenches / Severely split / Severely chipped / Lack of recent care	Z
	(Hoof boot with exposed heel bulbs (e.g. Scoot Boots) – must be all black	Υ
Lameness	Gear Checker must report to Judge / TD / Steward for their deliberation as to wheth the combination may continue		•	Whiskers	Horses with shaved or trimmed whiskers will NOT be Permitted to compete or take part in any Pony Club Activity (enforced July 2021)	N

		Saddle	ery		
	Y = YES M =	MAND	ATORY	N = NO	
Australian Ch	neeker	Y	Running	or Draw Reins	N
Bit Guards		Y			
Breastplates		Y		Attached directly to bit - Y	
Bits/Bitless	See the back of these Precis/bitless permitted Need 2 rally approval/sign off from chief coach		Riding Reins	 Equalisers – N Roundings - N 	
Bridle	Leather – Y Synthetic – Y				
Bridle Type	 English style - Y Barcoo / Stock - Y Bosal /Hackamore / Bitless - N Micklem / Ergonomic style, no clips, with the lash, no elastic inserts Y 	nroat	Saddle	 English style (Dressage / All Purpose / Jump Western style - Y No horn permitted Stock / Poley - Y Pony pad / Child / Wintec Kid (rider <7yrs) - Treeless - Y * see Appendix 9 in Rules 	
Chin Straps (I	bridle)	N		Metal (inc Aluminium) or carbon polymer -	Υ

Cruppers		Y	Stirrup	• Pure Nickel – Y	
Curb Straps /	Chain	N	Irons	Black / silver / brass / colour – Y Straight / Fillis / Safety Irans V	
Ear Covers / Bonnets /Compression Hood Shadow Roll		Y		 Straight / Fillis / Safety Irons – Y Peacock Irons - Y Hinged Spring / Kwik Outs - Y 	
Fly Veils (hors	se)	N		Bostock's - N	
•	Grass Reins/Balance reins- *Exception Riders under may use at competitions	N		 Toe stoppers – Y Clogs, rider 7yrs or under – Y 	
Horse Bandages	General Purpose /Polo Bandages - with padding, using a blanket stitch from top to bottom. (Taped not permitted)	Υ	Saddle Cloth/s	Club / zone colours, edging in club or zone colours, white. Numnahs A maximum of two saddlecloths, or: One saddle cloth with or without a riser pad A cool mesh pad/gel used with either of the above options	M
Horse Boots		Υ			
Market Harbo	prough or German Martingale	N	Stirrup	When the broadest part of the boot is in the st	
Martingales		N	Iron Fit	iron, there must be a minimum total of 1.5cm, maximum total gap of 2cm, between boot and	
Monkey Grips		Υ	•	, , , , , , , , , , , , , , , , , , ,	
Noseband		Y	Whips	I	N
Running or D	raw Reins	N	-		

			P	recis - Noveltie	s / PPMG / PC	Mount / Vaultii	ng			
Permitted Cheekpieces	Loose ring	0	D-Ring	Ð	Eggbutt		Loose ring eggbutt	\prec	DC Morgan Plain	-
	Full Cheek	þ	Tom Thumb	0	Half Cheek	9	Winged		Kimberley Dee	a
	Fulmer / FM	fo	Baucher	8						
Permitted Mouthpieces	Mullen metal		Single jointed	==	2 joints french link	≥ E	WTP (NP) Lozenge		Ported Barrel	
	Rigid plastic/rubber inner cable		Single rotary joint		2 joints 1 roller/rotating	্ৰাহ	2 rotary joints		Buster Roller	2000
	Low Port Mouth	~	Single joint copper roller	No const	Myler Level 1 MB02		2 joints rubber / plastic covering	}~{	McHardy	
	Wavy mouthpiece	>	Single jonted multiple rollers		2 joints lozenge	=∞=	Eliptical		Control Plate	
	Happy Tongue		Single joint rubber / plastic covering)	2 joints, lozenge, forward arching		Barrel 20/30 roller		Bomber Blue Mullen	
	Bomber Blue	~	Wilkie							

Bitless bridles permitted









Precis (SUMMA	RY of the RULES) – Hickstea	ad /	Hunter Trials							
	Rider Uniform and Attire									
	Y = YES M =	MAN	DATORY N = NO							
Air Vest		Υ	Medic Alert Style Brace Medical armband – reco Mobile phones –whilst	ommended only	Y					
1	Body Protectors – Beta :2009 or Beta:2018 – Level 3 EN13158:2009 and EN13158:2018 Level 3		Jodhpurs / Breeches / Trousers / Moleskins	Beige / Fawn / Bone / White/Black/Navy	Y					
Boots	English style, black/brown in colour, smooth tread, short or long	М	Jumper	V-necked, club or zone colours, sleeveless / full sleeves	Υ					
Chaps / Gaiters	Leather, Leather-like	Υ	Logos	PC Riders	N					
Chappettes	Suede, Velvet, Felt –must have a zip fastener	Υ	Nails - Long nails		Y					
Formal Pony Club Uniforchampionships	orm –mandatory for state	Υ	PC Badge	When worn, with proficiency disc	Y					
Hickstead: Rider dress riding attire	t iemed or free choice of colours for	Υ	Polo / Rugby tops	When worn, with long sleeves	Y					
Glasses		Y		Rider dressed to ride with gear						
Gloves	Gloves		Rider Weight	must not weigh more than 20% of horse/pony's weight	Y					
Hair of Rider	Hair below shoulder level must be tied back neatly so it does not obscure any competition numbers	М	Shirts	Short sleeve, worn under long sleeve jumper. Club or zone colours	Υ					


Approved Helmet	ASNZS3838 2006 / ARB HS with SAI Global mark / PAS 015 with BSI Kitemark / VG1 01.040: 2014-12 with BSI Kitemark / ASTM F1163: 2004a or 04a with SEI mark / SNELL E2001 / EN1384 with CE	M	Shirts	Long sleeve with or without jumper / vest. Club or zone	Υ
	mark year of manufacture 2014 or 2015 only. The standard of t			colours	
Helmet Peaks	Permitted	Y	Spurs	Smooth, shank no more than 4.5cm, point down and to the rear (measure from back of boot)	Υ
Jewellery: Earrings	Studs less than 5mm	Υ	Sunglasses		Y
Jewellery: Earrings	Studs more than 5mm - must be taped over, no other type of earring is permitted	Y	Ties	Club / zone colours	Y
Jewellery: Necklaces		N		loose flapping parts (including en a horse or snag on objects	Υ
Jewellery: <i>Rings</i> Jewellery: <i>Watches</i>	Must wear gloves/be taped Normal and stopwatch – No smart watches permitted	Υ	Competition number and bib A4 size Bridle number and or saddlecloth number must be visible on both sides of the horse		M

	Horse / Pony Turnout										
	Y = YES M = MANDATORY N = NO										
	From the beginning of the calendar year in which it turns 5 years (rising 4).	Y		Unshod	Y						
Age	From the beginning of the calendar year in which it turns 4 years (rising 4) or younger			Shod with even numbers on hooves i.e. 2 shoes on front only / 2 shoes on back / 4 shoes	Y						
			Hooves and Hoof	Picked out	M						
Blood (Wet / Dry) (Mouth / Nostrils / Spur Area)	Gear Checker must report to Judge / TD Steward for their deliberation as to whe the combination may continue	-	Care	Shod with uneven numbers on hooves i.e. 1 shoe, 3 shoes	N						
Injuries (Swellings, wounds, injuries)	Gear Checker must report to Judge / TD Steward for their deliberation as to whe the combination may continue			Loose / Risen clenches / Severely split / Severely chipped / Lack of recent care	N						

	Gear Checker must report to Judge / TD /		Hoof boot with exposed heel bulbs (e.g. Scoot Boots) – must be all black	Y
Lameness	Steward for their deliberation as to whether the combination may continue	Whiskers	Horses with shaved or trimmed whiskers will NOT be Permitted to compete or take part in any Pony Club Activity (enforced July 2021)	2

				Activity (enforced July 2021)		
		Saddle	ery			
	Y = YES M =	MAND	ATORY	N = NO		
Australian Cheeker				or Draw Reins		
Bit Guards		Υ				
Breastplates		Υ	_	Attached directly to bit - Y		
Bits/Bitless	See the back of these Precis/bitless permittee Need 2 rally approval/sign off from chief coad		Riding Reins	 Two reins – Y Equalisers – Y Roundings - Y 		
Bridle	Leather – Y Synthetic – Y					
Bridle Type	 English style - Y Barcoo / Stock - Y Bosal /Hackamore / Bitless - N Micklem / Ergonomic style, no clips, with t lash, no elastic inserts Y 	hroat	Saddle	 English style (Dressage / All Purpose / Jump) - Y Western style - Y No horn permitted Stock / Poley - Y Not suitable for high jumping Pony pad / Child / Wintec Kid (rider <7yrs) - Y Treeless - Y * see appendix 9 in rules 		
Chin Straps (bridle)	Y		Metal (inc Aluminium) or carbon polymer - Y		
Cruppers		Υ		 Pure Nickel – Y Black / silver / brass / colour – Y 		
Curb Straps /	['] Chain	Y	Stirrup Irons	Straight / Fillis / Safety Irons – Y		
Ear Covers / Roll	Bonnets /Compression Hood Shadow	Y		 Peacock Irons – Y Hinged Spring / Kwik Outs – Y 		
Fly Veils (hors	e)	N		Bostock's – Y		
Anti Grazing/0	Grass Reins/Balance reins- *Exception Riders under may use at competitions no higher than 30cm	N		 Toe stoppers – Y Clogs, rider 7yrs or under – Y 		
Horse Bandages	General Purpose /Polo Bandages - with padding, using a blanket stitch from top to bottom. (Taped not permitted)	N	Saddle Cloth/s	Club / zone colours, edging in club or zone colours, white. A maximum of two saddlecloths, or: One saddle cloth with or without a riser pad A cool mesh pad/gel used with either of the above options		

Horse Boots	Y			
Market Harborough or German Martingale	N			
Martingales	Υ		When the broadest part of the boot is in the stir	
Monkey Grips			iron, there must be a minimum total of 1.5cm, a maximum total gap of 2cm, between boot and b	
Noseband –If noseband is used with any bit with a chain, any lower strap must be removed. (eg. Hanoverian, Drop, Grackle etc. noseband)	Υ	Whips	General purpose whip to 75cm with flap	Υ
Running or Draw Reins	N			



Bitless bridles permitted









Precis (SUMMARY of the RULES) – Vaulting Vaulting Barrel								
Dimensions	Height: 48" or sufficient for seated vaulters legs to sing free of the ground. Width: 20"-23" Length: 53" or 1.5 drums Carpet-rubber-backed, dense pile,		Handles: 18" (1/3rd total length of barrel) back from front 89" apart, 7" wide, 2 ¾" high. Handles may be made from ¾: solid rod, canted 350 forward, if handles are welded on, use heavy gauge barrel.					
Padding of Barrel	industrial/commercial, hard but not slick finish. Layer carpet between ridges and tape/glue down, second layer, cover all, add third layer if desired. Legs may also be covered. Cover the entire barrel with a washable cover. <i>Diagrams in Section 2</i> (Guidelines).	Construction	Legs: Design is optional; however, legs must not project beyond sides of barrel. Use 1 ¼" heavy gauge round pipe. Where possible box tubing to be padded. Diagrams in Section 2 (Guidelines).					

Vaulter on the Barrel										
	Y = YES M = MANDATORY N = NO									
Footwear	Riding boots or vaulting shoes. Flexible, no slip sole with no heel		Jodhpurs / Breeches / Trousers / Moleskins / Tights	Beige / Bone / Fawn / White /Dark coloured / Bright coloured						
Glasses			Jumpers	V-necked, Club / Zone, Sleeveless / Full length sleeves						
Gloves			Leotards	Long sleeves, in club / zone colours	Y					
Hair of Vaulter	Hair below shoulder level must be tied back neatly so it does not obscure any competition numbers	M	Logos See "Rules for Logo s.							
Helmet Peaks	Fixed or detachable	N	Mobile phones –wl Nails – Long nails	hilst mounted	N Y					
	ASNZS3838 2006 / ARB HS with SAI Global mark / PAS 015 with BSI Kitemark / VG1 01.040: 2014-12 with BSI Kitemark / ASTM F1163: 2004a or 04a with SEI mark / SNELL E2001 / EN1384 with CE mark year of manufacture 2014 or 2015 only. Resitol ride safe		Polo / Rugby Tops (tucked into pants and made form							
Helmets			fitting for freedom of movement)	Long sleeves						

Jewellery: Earrings	Studs less than 5mm - Y Studs more than 5mm - must be taped over, no other type of earring is permitted No necklaces permitted	Υ	Rider Weight	Rider dressed to ride with gear must not weigh more than 20% of horse/pony's weight	Y
Jewellery: Rings Jewellery: Watches		N N	Shirts (tucked into pants and made form fitting	Short sleeve/sleeveless, when worn with jumper/jacket. In club / zone colours	Y
Jewellery: Necklaces		N		Long sleeve with or without jumper/jacket/vest. In club / zone colours	Υ
•	Or equivalent bracelet to alert for medical conditions. Must be taped and	Υ	Spurs	Smooth, shank <4.5cm points down / to rear	N
	disc visible.		Sunglasses		Υ
Vaulter number	Fitted to outer leg, arm or back	M	Ties	Club/Zone colours	Υ

	Vaulting Horse Lunger								
Y = YES M = MANDATORY N = NO									
	As per vaulter or officials recommended		Gloves		M				
Dress	dress, club / zone colours	Y	Helmet	As per vaulter	M				
Footwear	As per vaulter or officials recommended footwear (closed in, work boot style)	Υ	Number	Fitted to outer leg, arm or back	M				

	Vaulter on the Horse								
	Y = YES M = MANDATORY N = NO								
Footwear	Riding boots or vaulting shoes. Flexible, no slip sole with no heel	M	Jodhpurs / Breeches / Trousers / Moleskins / Tights	Beige / Bone / Fawn / White / Dark coloured / Bright coloured	Υ				
Glasses	Glasses		Jumpers	V-necked, Club / Zone, Sleeveless / Full length sleeves	Y				
Gloves		Υ	Leotards	Long sleeves, in club / zone colours	Y				
Hair of Vaulter	Hair below shoulder level must be tied back neatly so it does not obscure any competition numbers	M	Logos	See "Rules for Logos".					
Helmet Peaks	Fixed or detachable	N	Mobile phones		N				
			Nails - Long		Y				

	ASNZS3838 2006 / ARB HS with SAI Global mark / PAS 015 with BSI Kitemark / VG1 01.040: 2014-12 with BSI Kitemark / ASTM F1163:		Polo / Rugby Tops	Club/Zone colours required		
Helmets	2004a or 04a with SEI mark / SNELL E2001 / EN1384 with CE mark year of manufacture 2014 or 2015 only. The state of the st	M	(tucked into pants and made form fitting for freedom of movement)	Long sleeves	Y	
	Studs less than 5mm - Y					
Jewellery: Earrings	Studs more than 5mm - must be taped be taped over, no other type of earring is permitted No necklaces permitted	Υ	Rider Weight	Rider dressed to ride with gear must not weigh more than 20% of horse/pony's weight	Y	
Jewellery: Rings	Must be removed or taped and covered by gloves	N	Shirts (tucked into pants and	Short sleeve/sleeveless, when worn with jumper/jacket. In club / zone colours	Y	
			made form fitting for freedom of movement)	Long sleeve with or without jumper/jacket/vest. In club / zone colours	Y	
Jewellery: Medic-Alert Bracelets	Or equivalent bracelet to alert for medical conditions. Must be taped and disc visible.	Y	Spurs	Smooth, shank <4.5cm points down / to rear	N	
Vaulter Number	Fitted to outer leg, arm or back	M	Sunglasses		Y	

	Horse / Pony Turnout								
	Y = YES								
	From the beginning of the calendar year in which it turns 5 years (rising 4).	Υ		Unshod	Y				
Age	From the beginning of the calendar year in which it turns 4 years (rising 4)			Shod with even numbers on hooves i.e. 2 shoes on front only / 2 shoes on back / 4 shoes	Y				
	or younger			Picked out	M				
Blood (Wet / Dry) (Mouth / Nostrils / Spur Area)	Gear Checker must report to Judge / TD Steward for their deliberation as to whe the combination may continue		Hooves and Hoof Care	Shod with uneven numbers on hooves i.e. 1 shoe, 3 shoes	N				
Injuries (Swellings, wounds, injuries)	Gear Checker must report to Judge / TD Steward for their deliberation as to whe the combination may continue			Loose / Risen clenches / Severely split / Severely chipped / Lack of recent care	Z				
Lameness	Gear Checker must report to Judge / TD Steward for their deliberation as to whe the combination may continue			Hoof boot with exposed heel bulbs (e.g. Scoot Boots) – must be all black	Y				

	Whiskers	Horses with shaved or trimmed whiskers will NOT be Permitted to compete or take part in any Pony Club Activity (enforced July 2021)	N
--	----------	---	---

Saddlery for the Lunged Horse in Vaulting

Y = YES M = MANDATORY N = NO

Best practice is that a session should include no more than 10/15 minutes lunged either side with vaulters before the horse is given a break with consideration paid to horse fitness and the conditions (environmental and surface).

Bit Guards	Smooth, no spikes or burrs	Y	Number	Fitted to outer leg, arm or back	M
Bits	As for Dressage	M	Lunge Rein	Attach to center ring of Lungeing Cavesson. In good condition, no knots or frayed.	M
Bridle	English style, leather / synthetic, fitted preferably with a lunge cavesson	Y	Lunge Whip	In good condition, particularly at join of handle and thong, have a tassel at the end of the thong.	M
Ear Covers / Bonnets	Must not cover eyes, must not be attached to noseband, club / zone colours recommended	Y	Side Reins	Two side reins permitted, fitted for comfort	Y
Horse Bandages (legs)	General Purpose Bandages - with padding, be stitched, using a blanket stitch from top to bottom. (Taped not permitted)	M	Vaulting Back Pad	Max 80cm from back edge of surcingle's to the back. Max 25 cm from front edge of the surcingle's to neck. Max. 90 cm from side to side the lowest point to lowest point if	M
	Polo Bandages - using a blanket stitch from top to bottom. (Taped not permitted)	M		checked on the horse, allowed tolerance <3cm. Max . 3cm thick including cover. Max total length no more than 25cm in front of	
Horse Boots (legs)	Total weight /boot <500gm, can't be overtensioned, inside smooth, fastening on outside & face backwards	M		surcingle's. Diagram in Section 2 (Guidelines)	

	Precis - Novelties / PPMG / PC Mount / Vaulting									
Permitted Cheekpieces	Loose ring	0	D-Ring	D	Eggbutt		Loose ring eggbutt		DC Morgan Plain	3
	Full Cheek	þ	Tom Thumb	0	Half Cheek	9	Winged		Kimberley Dee	a
	Fulmer / FM	Ю	Baucher	\$						
Permitted Mouthpieces	Mullen metal		Single jointed		2 joints french link	⊃E	WTP (NP) Lozenge		Ported Barrel	
	Rigid plastic/rubber inner cable	1	Single rotary joint		2 joints 1 roller/rotating	্ৰাহ	2 rotary joints		Buster Roller	2000
	Low Port Mouth	~	Single joint copper roller	No.	Myler Level 1 MB02		2 joints rubber / plastic covering	}~{	McHardy	
	Wavy mouthpiece	>	Single jonted multiple rollers		2 joints lozenge	=====	Eliptical		Control Plate	
	Happy Tongue		Single joint rubber / plastic covering	}	2 joints, lozenge, forward arching		Barrel 20/30 roller		Bomber Blue Mullen	
	Bomber Blue	-~-								